



Type-C Tracker[™]

Protocol and Electrical Analysis Tool for USB Type-C Standards

Compact - Comprehensive - Precise







sales@ellisys.com



www.ellisys.com/ctr1



All-in-one, super-portable, multi-protocol Type-C analyzer with voltage tracking, integrated logic analysis, and Alternate Mode support.

Overview

Pocket-sized and bus-powered, the Ellisys Type-C Tracker delivers comprehensive support for a multitude of protocols and electrical signaling that operate over the USB Type-C connection standard.

Detailed decoding of packets, transactions, and other communications is provided in a flexible and easy to understand manner over the field-proven and ubiquitous Ellisys software application. The Tracker provides a variety of error detections, precision timing tools, and performance measurement tools. Designed with ease-of-use in mind, the Type-C Tracker is the ideal companion for a wide variety of tasks associated with Type-C product development.

Protocol Analysis

Captured protocols and voltages, along with captured logic signals, are presented to the user real-time by the Ellisys application software. An assortment of displays provides an intuitive understanding of traffic, protocol sequences, performance criteria, error conditions, electrical characteristics, timing details, standard/class decoding, protocol decoding, and more.

The physical capture of supported communications is accomplished using latest-generation hardware capture technology to non-intrusively tap and reliably pass through supported protocols while passively passing gigabit traffic.

Integrated Logic Analysis

The integrated logic analysis provides developers with efficient and convenient visualization of external digital signals (such as discrete outputs of FPGA/ ASIC) in synchronization with all other captured traffic. Captured GPIOs can be grouped into buses and given user-defined names for easy identification.

Precision Timing Characterization

All protocol traffic, logic signals, and voltages of Type-C signaling and power lines (CC, Vconn, SBU A, SBU B, and Vbus) are tracked using the Instant Timing view. These events are perfectly synchronized with each other and with the Overview windows. Precision timing measurements can be made between any events within the Timing view to precisely characterize timings. Throughput and statistical information is also provided. Events selected in the Overviews are highlighted and aligned to the Instant Timing view.

Voltage State Tracking

Tracking Type-C electrical signaling is crucial to understand state machine behaviors. Timings and voltage levels of the various Type-C signaling and power lines have specific meanings and purposes. When not properly implemented, they can wreak havoc with an implementation. Additionally, it is important to precisely relate these voltage values and states to protocol events for performance characterizations and debug exercises. The Type-C Tracker application provides accurate monitoring of Vbus, Vconn, SBU A, SBU B, and CC in the Instant Timing view, associated with any captured logic signals and protocol packets and events.

Alt Modes, Sideband Protocols, and USB4 Mode

USB Power Delivery protocol provides a wide array of mechanisms to negotiate power, and can also be used as a sideband channel for standard and vendor-defined messages. Additionally, Power Delivery provides methods to discover, enter, and exit alternate modes, identified by a unique identifier (SVID) and defined by vendors or standards bodies outside of the scope of the USB Implementers Forum (USB-IF). USB4 mode commands supported under Power Delivery protocol are also supported. The Type-C Tracker supports capture and decoding of Alt Mode entry, discovery, and exit protocols as well as Alt Mode commands. Additionally, the Tracker supports several Alt Mode protocols that are conveyed over the Type-C sideband lines (SBU A and SBU B), including DisplayPort Auxiliary (AUX) traffic and UART control for Thunderbolt 3 and USB4.

Type-C Port Controller and I2C

Located between a Type-C Port Manager (TCPM) and a Type-C Port Controller (TCPC), the Type-C Port Controller Interface (TCPCI) is a standardized connection between I2C devices. The Type-C Tracker captures and decodes TCPCI traffic over the Logic GPIO connection, and can be configured to capture other vendor-specific I2C protocols (multiple such protocols, concurrently).

UART, SPI, and SWD Protocols

The Type-C Tracker supports capture of UART, Serial Peripheral Interface (SPI), and Serial Wire Debug (SWD) protocols over its logic connection interface. Traffic captured is displayed in tight synchronization with all other traffic captured by the analyzer. Detailed decoding is provided and each protocol is displayed chronologically in dedicated Overview windows.

Powerful Ellisys Features

- protocols, and Type-C Port Controller Interface traffic over I2C.
- **Bus-Powered:** Just attach to your computer's USB port and go, no bricks to carry around.
- Super Portability: Pocket-sized at 63.5 x 63.5 x 12 mm (2.5" x 2.5" x 0.47").
- Ellisys protocol analysis software.
- Precision Timing: Understand timing issues quickly with highly accurate timing characterizations of all captured protocols, electricals, and logic signals.
- protocol analysis software.
- using the built-in secure cloud feature.
- bytes.
- etc., concurrently and perfectly synchronized with all other captured traffic.
- Free Maintenance: Free lifetime software updates as well as free fully-featured viewer software.
- features (i.e., to advance from one Edition to another).

I was involved in the effort associated with the original USB compliance program and have seen USB grow to become what many people believe to be the most successful communications standard ever, said Kosta Koeman, senior software engineer at CK **Software Consulting.** We've seen a lot of changes and growth with USB over the years, but the USB Type-C specification changes the game immensely as it draws in other technologies previously unrelated to USB. This ubiquity creates challenges in testing and validation. The Ellisys Type-C Tracker clearly meets these challenges with a unique, smartly designed approach and will be a key asset for any developer working on Type-C.



 All-in-One: Concurrent and tightly synchronized capture of USB Power Delivery protocol, Type-C voltage tracking (Vconn, Vbus, SBU, CC and EPR), USB 2.0, Thunderbolt[™]/USB4[™] sidebands (SBU) control protocols, and DisplayPort[™] auxiliary (AUX) signaling over the Type-C SBU lines, alternate mode support for DisplayPort, HDMI, and Thunderbolt, and capture and decoding of Serial Wire Debug (SWD) protocol, UART, Serial Peripheral Interface (SPI), I2C vendor-specific

• **Real-Time Display:** Visualize captured traffic in real time with the efficiency of 5th generation

• Professional Software: Use the acclaimed, widely adopted and highly flexible Ellisys multi-

Secure Cloud Access: Quickly and easily exchange captures and bookmarks with colleagues

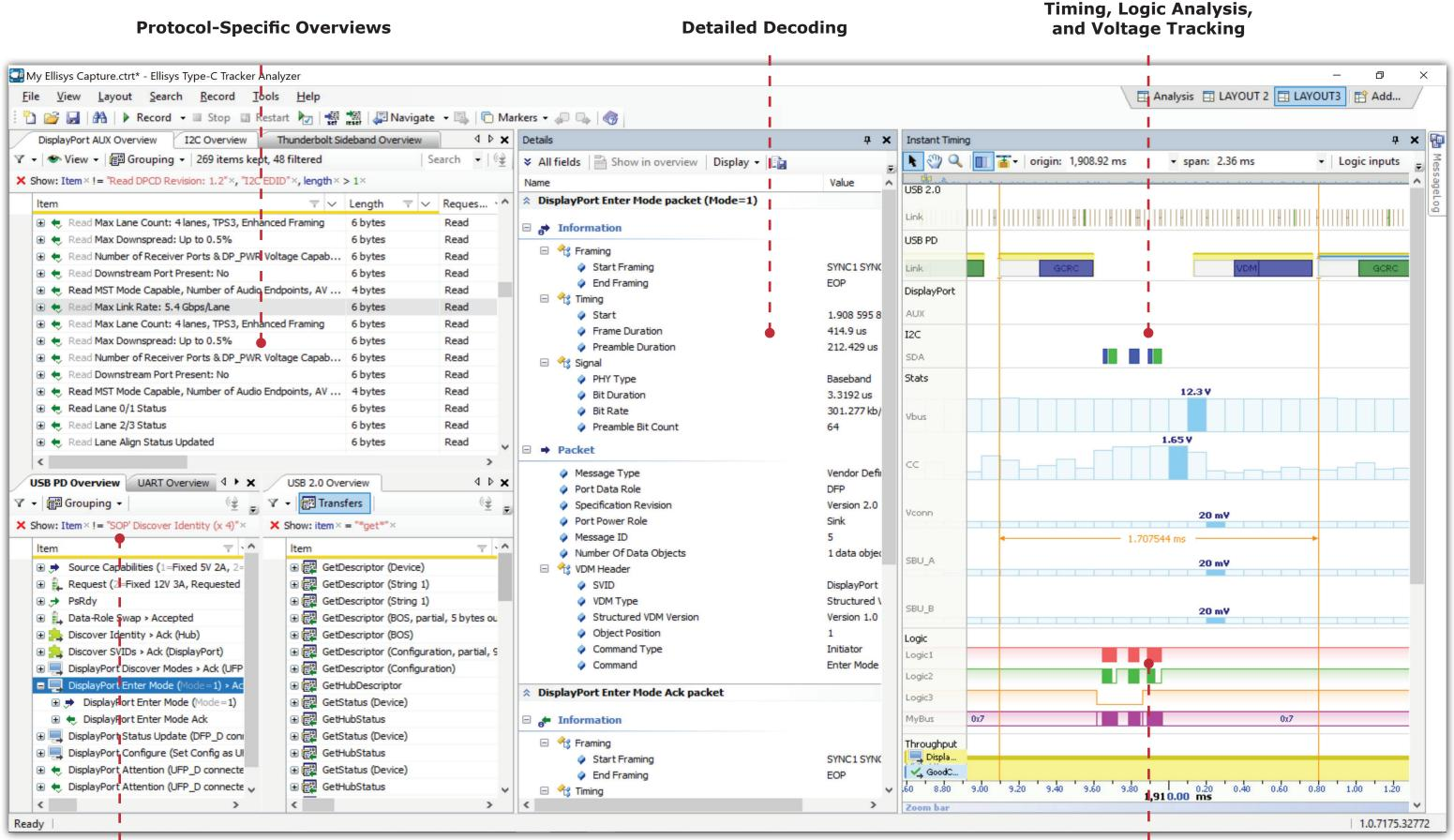
Detailed Protocol Decoding: All elements from the latest specifications to the fields bits and

Integrated Logic Analysis: Visualize digital signals such as GPIOs, interrupts, debug ports,

• Field Upgradeability: Type-C Tracker analyzers are field upgradeable to allow the addition of

Ellisys Type-C Tracker[™]

Protocol and Electrical Analysis Tool for Type-C Communications Standards





Up to 16 External Logic Signals



12.39

0.24 0.26

Protocol-Specific Overviews

The Overviews are the main display window, and each protocol is provided an its own Overview. Packets, transactions, transfers, and other events are displayed chronologically from top to bottom in a very flexible format. These windows are highly configurable with columns and content that are fully controlled by the user. Instant Filters are provided for standard or useradded columns to create an efficient work environment by reduce the need to search or scroll through unneeded information.

Time	Item	Direction	Port Data Role	Payload	Stat
1.502 110 287	SOP' Discover Identity (x 4)	OUT		4 bytes (01 80 00 FF)	OK
1.509 305 927	B	OUT	UEP	12 bytes (C8 90 01 2E 2C C1 03 00 2C F1 05 00)	OK
1.513 138 766		IN	DFP	4 bytes (FA E8 03 22)	OK
1.552 851 863	⊕ → PsRdy	OUT	UFP	No data	OK
1.554 736 849		OUT	UFP	No data	OK
1.642 801 207	🗉 🚖 Discover Identity > Ack (Hub)	OUT	UFP	4 bytes (01 80 00 FF)	OK
1.731 681 002	biscover SVIDs > Ack (DisplayPort)	OUT	UFP	4 bytes (02 80 00 FF)	OK
1.820 173 401	€ 📃 DisplayPort Discover Modes → Ack (UFP_D Capable, CD)	OUT	UFP	4 bytes (03 80 01 FF)	OK
1.908 595 871	E IsplayPort Enter Mode (Mode = 1) > Adk	OUT	UFP	4 bytes (04 81 01 FF)	OK
1.908 595 871	DisplayPort Enter Mode (Mode = 1)	OUT	UFP	4 bytes (04 81 01 FF)	OK
1.910 349 732	🛞 🗮 DisplayPort Enter Mode Adk	IN	UFP	4 bytes (44 81 01 FF)	OK
1.916 261 346	JisplayPort Status Update (DFP_D connected) > Ack (UFP_D connected, HPD Low)	OUT	UFP	8 bytes (10 81 01 FF 01 00 00 00)	OK
1.916 261 346	DisplayPort Status Update (DFP_D connected)	OUT	UFP	8 bytes (10 81 01 FF 01 00 00 00)	OK
1.918 147 972	😑 🖷 DisplayPort Status Update Ack (UFP_D connected, HPD Low)	IN	DFP	8 bytes (50 81 01 FF 0A 00 00 00)	OK
1.918 147 972	 DisplayPort Status Update Ack packet (UFP_D connected, HPD Low) 	IN	UFP	8 bytes (50 81 01 FF 0A 00 00 00)	OK
1.918 946 391	🛁 GoodCrc packet	OUT	DFP	No data	OK
1.922 311 255	■	our	UFP	8 bytes (11 81 01 FF 06 04 00 00)	OK
1.922 311 255	DisplayPort Configure (Set Config as UFP_D, C)	OUT	UFP	8 bytes (118101 FF 06 04 00 00)	OK
1.924 197 646	🛞 🖶 DisplayPort Configure Ack	IN	DEP	4 bytes (518101FF)	OK
1.926 218 228	😑 🖷 DisplayPort Attention (UFP_D connected, HPD High)	IN	DFP	8 bytes (06 81 01 FF 8A 00 00 00)	OK
1.926 218 228	 DisplayPort Attention packet (UFP_D connected, HPD High) 	IN	UFP	8 bytes (06 81 01 FF 8A 00 00 00)	OK
1.927 033 906	✓_ GoodCrc packet	OUT	DFP	No data	OK
1.955 575 404		IN	DFP	8 bytes (06 81 01 FF 0A 00 00 00)	OK
2.939 502 070		IN	DFP	8 bytes (06 81 01 FF 8A 00 00 00)	OK

0.18

1.821.20 ms

0.22

Overviews can be stacked, placed side by side, or hidden as needed to create ideal working conditions and enhance visual understandings of Type-C traffic of various types. Smart approaches to the display of packets and transactional groupings are provided and are designed to meet the needs of a wide variety of high- and low-level debug and validation tasks.

D07 D06 D01 D0D EOP

12.3 V

= 12.3 V = 650 m Vbus CC

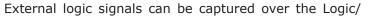
= 20 m

 $SBU_A = 20 \text{ mV}$ $SBU_B = 20 \text{ mV}$

1,821.135 ms 0.14 0.16

Precision Timing Analysis

The Instant Timing view is another Ellisys innovation, popular with our users across all our product platforms. All packets and other protocol events captured by the Tracker are presented in this view with tight precision and with precise synchronization to other views, to other protocols or logic signals, and to USB Power Delivery and Type-C voltage states. A variety of manual timing cursors and fly-over indications are provided.



GPIO connection and displayed in discrete formats and in grouped bus formats, in synchronization with all other events captured. Bus throughput information is also provided to assist with characterizations of data transfer issues.

0.10 0.12

Detailed Decoding

Protocol traffic captured by the Tracker is smartly decoded to a progression of levels, from fields to bytes, to raw data. Overview selections are displayed in the Details view, broken down by fields and values defined by the pertinent specification. Selections in the Details view are highlighted in the Raw Data view, which provides options for binary, ASCII, hex and octal views. A variety of export formats are provided for each of these displays. Fields in the Details view can be inserted into the corresponding Overview to define a precise working environment for the task at hand.

All fields 🗟 Show in overview D	izelau - I 🗈			Search		
1 know	1.			•		
lame	Value	Dec	Hex	Bin	Offset	1
e Packet						
Message Type	Vendor Defined	15	0xF	1111	0	
Port Data Role	UFP	0	0x0	0	5	
Specification Revision	Version 2.0	1	0x1	01	6	
Port Power Role	Source	1	0×1	1	8	
Message ID	1	1	0×1	001	9	
Number Of Data Objects	2 data objects (8 bytes)	2	0x2	010	12	
😑 🔩 VDM Header					16	
SVID	DisplayPort	65'281	0xFF01	11111111 0000	32	
VDM Type	Structured VDM	1	0x1		31	
Structured VDM Version	Version 1.0	0	0x0		29	
Command Type	Responder ACK	1	0x1		22	
Command	Discover Modes	3	0x03		16	
😑 🔩 DisplayPort Discover Modes V					48	
Port Capability	DFP_D Capable	2	0x2		48	
😑 🔩 Signaling Support					50	
Supports DP v1.3	Yes	1	0x1	1	50	
Supports USB Gen 2	No	0	0x0	0	51	
Receptacle Indication	DisplayPort on USB Type-C Receptade	1	0×1		54	
USB 2.0 Not Used	USB 2.0 may be required while in DisplayPort configuration	0	0x0		55	
😑 🔩 DFP_D Pin Assignments S					56	

Multi-Protocol Support

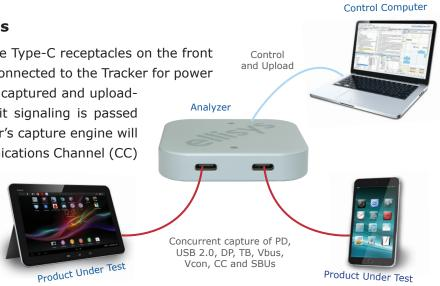
Having one tool to manage several protocols and electri cal states over USB Type-C is economical and provide the user with time-saving approaches to debug and val idation exercises. The protocols supported by the Track er can be captured concurrently and visualized in rea time with precise timings. The flexibility of the Ellisy software suite allows the user an unlimited number of options to present information, based on the require ments of the task at hand.

Typical Setups

Type-C Communications and Voltages

Products under test (PUTs) are connected to the Type-C receptacles on the front panel of the Tracker, with a Control Computer connected to the Tracker for power and application control. All supported traffic is captured and uploaded real-time to the Control Computer. Gigabit signaling is passed through the analyzer. Conveniently, the Tracker's capture engine will automatically determine which Type-C Communications Channel (CC) pin is being used for USB Power Delivery com-

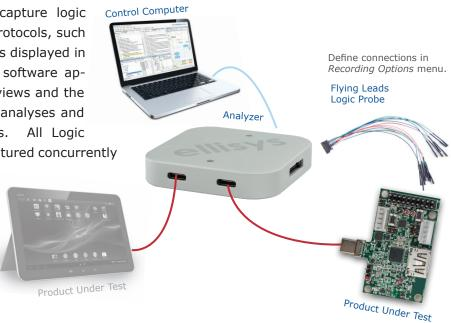
munications and which pin is being used for Vconn. Various protocols operating over the Type-C Sideband Use (SBU) lines are also captured, in addition to USB 2.0 traffic. A special cable (not shown) is supplied to manage proper signal routing.



Logic Signals, TCPCI/I2C, and Other Serial Protocols

The Logic connection can be used to capture logic /general purpose IO signals and several protocols, such as I2C, UART, SWD, and SPI. This traffic is displayed in various windows throughout the Tracker software application, including protocol-specific Overviews and the Instant Timing view, for various protocol analyses and precision timing-related characterizations. All Logic Connection traffic and signaling can be captured concurrently

and in precise synchronization with all other Logic Connection inputs as well as all captured front-panel Type-C traffic (CC, SBU, and USB 2.0), including voltage states. Logic signals captured can be grouped into user-named buses for added convenience.





i-	
es	
-	
<-	
al	
'S	
of	
<u>-</u>	

		t Search Becord Tools Help								MyLay	out 📰 Full Screen 🔝 Analysis [
	1 💕 🗟 👫 🕨	Record • 🗉 Stop 💷 Restart 🐕 🎇 💭 I	Navigate	• II, I	🗅 Markers 👻 🖑	G (€)					
12	UART Overview	SPI Overview Thunderbolt UART Overview	DisplayPo	et AUX	Overview				4 Þ 🗙	Details	
٠	View - 🐻 Groupi	ng = 2'975 items displayed					Search		- 19	* All fields III Show in overview	Display - Search
	Type filter	· Type filter		18	· Type filter	V . Type filter 1	· Type	Y . Type fil	ter	Name	Value
	Time	Item			Request Type	Address	Type	Native	Reply ^	* Read 00000h_00008h	
	336,880 729 040	* + Write Set power +0th - ACK			Write	00600h	DP	ACK		-	
	336.880 903 192	Read + Revision = 1.2, Max rate = 5.40 Gbps	sfane, Max	num line	Read	00000h.0000	8h DP	ACK		AUX Packet Information	
	336.881 165 136	🛞 🗮 Read - Sink count-41h			Read	00200h	DP	ACK.	_	 Time 	336.880 903 192
	336.881 350 600	🛞 🖷 Read - Read Interval=0			Read	0000Eh	DP	ACK		 Duration 	35.272 us
	336.881 521 712	🛞 🗮 Read + MSTM cap +0 th			Read	00021h	DP	ACK		 Direction 	OUT
	336.881 693 424	Write MSTM_CTRL=00h > ACK			Write	00111h	DP	ACK	~	AUX Packet	
	<								>	Request Type	Read
	US8 PD Overview								4 0 ×	Transaction Type	DisplayPort Transaction
67	Grouping - 42 iter	ns displayed					Search		+1/2	Address	00000h
	Type filter Y •	Type filter			Y • Type Y	Type filter	 Type filter. 			Length	12 bytes
	Time	Item			Direction	Port Data Role	Payload		^	* ACK	
	336.737 087 142	E Set Configure (Set Config as UFP_D, C) + Ack		OUT	UFP	8 bytes (1	8101FF 06	04000	E V All Packet Information	
	337.669 030 390	B ClisplayPort Attention (UFP_D connected, HPD)	High, IRQ H	1 90)			8 bytes (05 81 01 FF 8A 01 00 (01000		
	337.675 781 673	B . DisplayPort Attention (UFP_D connected, HPD)	High, IRQ H	(PO)	IN	DFP	8 bytes (0	8101FF 84	01000	AUX Packet	
		🐵 🐮 DisplayPort Attention (UFP_D connected, HPD			IN	DFP		8101FF 84		Native Reply field	ACK
		DisplayPort Attention (UPP_D connected, HPD)			214	DPP		8101FF 84		 I2C-over-AUX Reply field 	ACK
	340.196 464 401	B Consistent Attention (UFP_D connected, HPD)	High, SRQ 8	190)	21	DFP	8 bytes (0	8101FF 84	0100(~	 Data 	12 14 C4 01 01 01 01 81 02 02 06 0
										* DisplayPort Data	
	8 2.0 Overview								• # X	R At people - DPCD BITY	
63	Transfers SOF	i / Keep Alives 🐐 NAKs 🔖 LPMs 🛛 Backgroun					Search	1	• 19	Revision Number	DPCD Rev. 1.2
	Type filter N	Y .	T Y •	T Y .	T Y • Type fil	ter V	• Ty ¥	Ty Y	• No 5	E 4 00001h - MAX_LINK_RATE	
	Time	Item	Device	Endp	Interf., Payloa	be	item #	Direction	Time ^	Maximum link rate	5.4 Gbps/lane
	336.948 570 483	(a) Start of Frame (x 4)						OUT	0.00	B 1 00002h - MAX_LANE_COUNT	
	336.952 279 400	🗉 🚰 GetDescriptor (Configuration)	2	0	34 bys	es (09 02 22 00 01		IN	0.00	 Maximum number of lanes Post Link Training Adjust Reg. 	Four lanes (Lanes 0, 1, 2, and 3) Not supported
	336.952 570 233	 Start of Frame 					8'938	OUT	0.00	 Post Link Training Adjust Keq. Training Pattern Sequence 3 	Supported
	336.952 742 983	GetDescriptor (BOS)	2	0		es (05 0# 50 00 03		3N	0.00	Enhanced Framing	Supported
	336.953 473 316	GetDescriptor (String 4) GetDescr	2	0	48 bys	es (30 03 77 00 77	8967	IN CHIEF	0.00	E A 00003h - MAX DOWNSPREAD	

Ellisys Type-C Tracker™

Protocol and Electrical Analysis Tool for USB Type-C Standards



Technical Specifications

Connectors

- Link under test (2): USB Type-C
- Control connection: USB Type-C
- Logic: 16 general purpose inputs/outputs with configurable level and threshold
- Sync (2): USB Micro A-B (reserved for future use)
- Power: Bus-powered via control connection (5 V $\pm 10\%$)

Supported Protocols

- USB Power Delivery 2.0 and 3.1
- USB Power Delivery Vendor-Defined Messages
- USB Type-C voltage states
- USB 2.0
- DisplayPort alternate mode
- DisplayPort 2.0 auxiliary (AUX) signaling over SBU
- Thunderbolt / USB4 sideband
- HDMI Alt Mode, DDC, CEC
- TCPCI (Type-C Port Controller Interface)
- I2C (Inter Integrated-Circuits)
- UART (Universal Asynchronous RX/RX)
- SPI (Serial Peripheral Interface)
- SWD (Serial Wire Debug)

Timing

- Timing resolution of 5 ns
- Relative and time-of-day (UTC and local) timestamps with 1 ns precision
- Zero-reference timestamp placement
- Click/drag timing cursors
- Packet, frame, and preamble duration tracking
- Bit-rate tracking

Supported Operational Modes

- Direct operation via GUI
- Remote API automation operation

LED Indicators

- Activity and control indicators
- USB connection statuses
- Operating statuses

Analyzer General Capabilities

- Concurrent, synchronized capture of all supported protocols, electrical signaling, and logic signals
- Multiple-unit synchronization capability (future)
- Real-time display of captured traffic
- Hardware filtering for select protocols
- Display filters
- Bookmark placement and import/export
- Advanced query-based text filtering
- Secure cloud upload/download of saved files
- Customizable overview columns
- Real-time user message-log injection
- Bus powered operations

Logic Capabilities

- 16 inputs (max 3.6V)
- Configurable level and threshold
- Timing resolution of 400 ns, accuracy 5 ns
- Bandwidth of 50 MHZ

USB Power Delivery Capabilities

- Non-intrusive probing
- Custom Type-C analysis cable for Vconn monitoring
- Packet and transaction error detection and display
- Synchronized timing between packets and all USB Type-C voltages
- Vendor-defined message support
- Detailed field/byte/bit decoding of alternate mode commands, PD traffic, VDMs

Ordering Information

Description	Code
Ellisys Type-C Tracker Analyzer - Standard Edition - DP	CTR1-A-
(Standard features plus DisplayPort Support, 1-year warranty)	STD-DP
Ellisys Type-C Tracker Analyzer - Standard Edition - TB (Standard features plus Thunderbolt / USB4 Alt Mode and Sideband support, 1-year warranty)	CTR1-A- STD-TB
Ellisys Type-C Tracker Analyzer - Standard Edition - TCPC	CTR1-A-
(Standard features plus Type-C Port Controller and I2C Support, 1-year warranty)	STD-TCPC
Ellisys Type-C Tracker Analyzer - Standard Edition - HDMI	CTR1-A-
(Standard features plus HDMI Alt Mode Support, 1-year warranty)	STD-HDMI
Ellisys Type-C Tracker Analyzer - Pro Edition (Includes all features of all Standard Editions plus SPI, UART and SWD capture, 2-years warranty)	CTR1-A- PRO

updated 032023



USB 2.0 Capabilities

- Support of LS (1.5 Mbps), FS (12 Mbps), and HS (480 Mbps)
- Device class support
- Standard descriptors support
- Automatic speed detection
- · Precise tracking of line states
- Non-intrusive probing
- Timing resolution of 16.7 ns
- Hardware filtering of NAK transactions
- Payload truncation filtering
- Data payload throughput tracking
- Packet and transaction error detection and display

Electrical Capture Capabilities

- Measurement and synchronized tracking of Vbus, SBU_A, SBU_B, CC and Vconn
- Automatic detection of Type-C orientation
- Support for Extended Power Range (EPR)

Enclosure

- 63.5 x 63.5 x 12 mm (2.5" x 2.5" x 0.47")
- 70 g (0.15 lbs)

Maintenance and Licensing

- Free lifetime updates no maintenance fees
- Free full-featured viewer application easily share annotated traces between computers and colleagues
- Use Ellisys hardware on any computer, no additional licenses needed

Product Warranty

 1-year limited hardware warranty for Standard editions, 2-years for Pro edition

Minimum Requirements

- Windows 7 and later, 32 or 64 bits
- 1280 x 1024 display resolution
- USB 2.0 EHCI host controller

Editions

Features	Std DP	Std HDMI	Std TB	Std TCPC	Pro
USB Power Delivery	х	х	х	x	x
Voltage Tracking for CC, Vconn, SBU, Vbus	х	x	x	x	x
USB 2.0	х	x	х	x	х
Logic/GPIO Signals	x	x	x	x	x
DisplayPort AUX and Alt Mode	x				x
HDMI DDC, CEC, and Alt Mode		x			x
Thunderbolt / USB4 Sideband and Alt Mode			x		х
USB Type-C Port Controller (TCPCI) and I2C				х	х
Serial Peripheral Interface (SPI)					x
UART					x
Serial Wire Debug (SWD)					x
Warranty	1 year	1 year	1 year	1 year	2 years